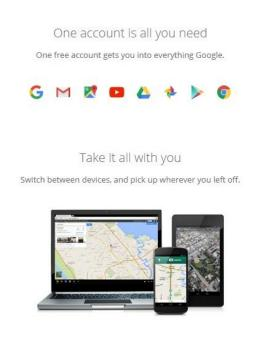
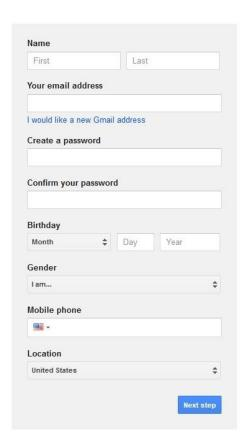
Create a Google account using your own email

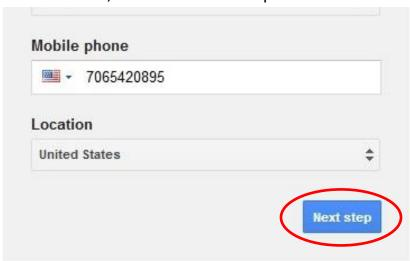
1. Visit https://accounts.google.com/SignUpWithoutGmail

Create your Google Account



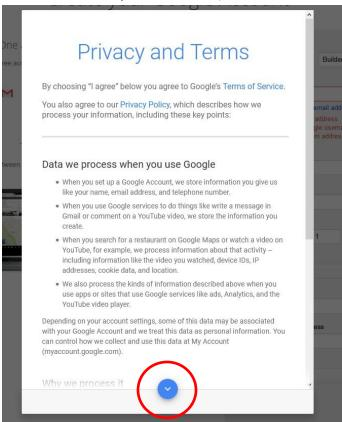


2. Fill out the form, then click "Next step"

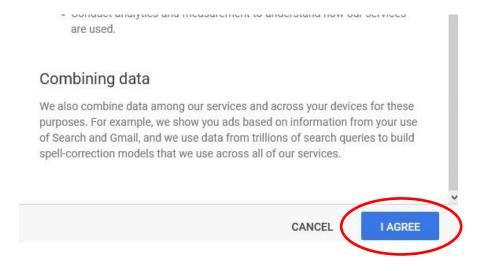


Create a Google account using your own email

3. View the Privacy and Terms (click to scroll down)



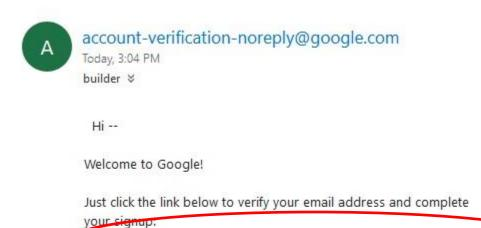
4. Click "I agree" to accept.



Create a Google account using your own email

5. You'll receive an email from Google at the email address you provided in step 1. Check your email and click the link provided.

Google Email Verification



https://accounts.google.com/VEH?c=CKS46P6git2ovQEQw8W3ztnDr61y&hl=en

If clicking the link above doesn't work, copy and paste the url into a new browser window.

For questions about your account, you can always visit the Google Accounts Help Center at https://support.google.com/accounts/

Enjoy using your Google Account!

This is a post-only mailing. Replies to this message are not monitored or answered.